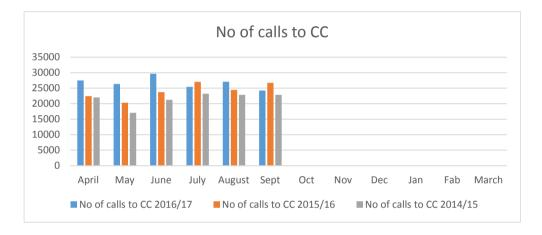
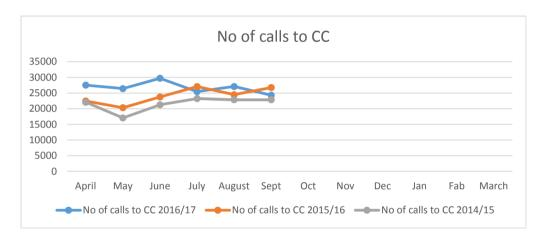
No of calls to CC 2016/17 27

No of calls to CC 2015/16 27

No of calls to CC 2014/15 27

April May July August Sept Oct June 29694 27501 26390 25420 27072 24274 20309 22436 23744 27049 24461 26723 22050 17060 21250 23239 22841 22863





Jan

Dec

Nov

Nov

Oct

Dec

Jan

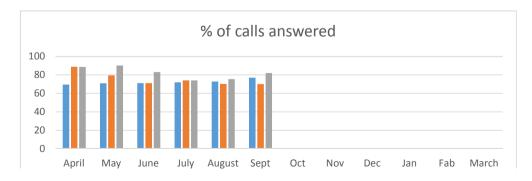
Fab

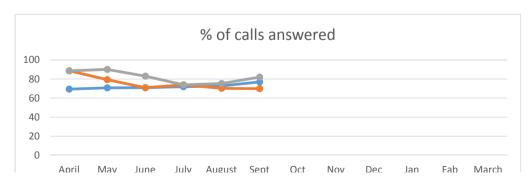
Fab

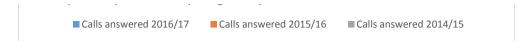
March

March

Calls answered 2016/17 Calls answered 2015/16 Calls answered 2014/15 April May June July August Sept 72.8 71 77 69.5 70.8 71.9 74 70.2 88.8 79.4 71 70 82 88.6 90.2 83 74 75.3




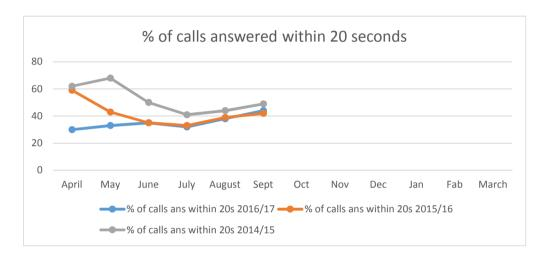






	April	May	June	July	August	Sept	Oct	Nov	Dec	Jan	Fab	March
% of calls ans within 20s 2016/17		30	33	35	32	38	44					
% of calls ans within 20s 2015/16		59	43	35	33	39	42					
% of calls ans within 20s 2014/15		62	68	50	41	44	49					





	April	May	June	July	August	Sept	Oct	Nov	Dec	Jan	Fab	March
% of calls answered after 7min 2016/17		40	37	36	38	35	26					
% of calls answered after 7min 2015/16		23	29	32	33	28	26					
% of calls answered after 7min 2014/15		24	20	31	47	45	39					





